The Task of Text Classification

Klinton Bicknell

(borrowing from: Dan Jurafsky and Jim Martin)

### Is this spam?

Subject: Important notice!

From: Stanford University <newsforum@stanford.edu>

Date: October 28, 2011 12:34:16 PM PDT

To: undisclosed-recipients:;

Greats News!

You can now access the latest news by using the link below to login to Stanford University News Forum.


http://www.123contactform.com/contact-form-StanfordNew1-236335.html

Click on the above link to login for more information about this new exciting forum. You can also copy the above link to your browser bar and login for more information about the new services.

© Stanford University. All Rights Reserved.

# Who wrote which Federalist papers?

- 1787-8: anonymous essays try to convince New York to ratify U.S Constitution: Jay, Madison, Hamilton.
- Authorship of 12 of the letters in dispute
- 1963: solved by Mosteller and Wallace using Bayesian methods



James Madison





# Positive or negative movie review?

- unbelievably disappointing
- Full of zany characters and richly applied satire, and some great plot twists
- this is the greatest screwball comedy ever filmed
- It was pathetic. The worst part about it was the boxing scenes.

Ş

# What is the subject of this article?

#### **MEDLINE** Article

	Brain Cognition
	n aphasia: Plausibility judgments ubject sentences
	rger, <sup>b</sup> Daniel S. Jarafeky, <sup>b</sup> Elizabeth Elder, <sup>b</sup> I L. Halland Audrey <sup>a</sup>
Second of the se	Santaga an, aite ala analar tau aite ala analar ang ang
enserver, antisente cole, col l'aspense el cargo. Un tra facet ellasti la conserver de poste enserversa. Une poste précessi algoritante planet en conserversation des en postes las autors de optimies. Un des des des des montés de grande conserver. Nation el cardo d'as entre serve aprèses	• A first description of the second complete start of provide in the data data measure consoliting estimated as the spectra diffully beginner and, or show a second provide provide the data second as the data start of provide as granted in both the provide second as the second provide start of provide start of the provide of a start of the second provide provide start of the provide of a start of the second provide provide start.
enserver, anterette inde end langering of angel. We free insert filter tils anterette og en enserver at anterette ender en er geneter. For ende og effektivelig here en enserver tils effektive en er geneter. For ender for egelsenet, filter effektive for effektive for ender geneter enserver. For ender for ender for ender ender ender for ender enverse medler tils foretar. For ender ender ender for ender enverse medler tils foretar. For ender ender ender for effektive enverse medler tils foretar. For ender ender ender foretar enverse medler ender ender ender ender ender ender foretar enverse medler ender en	In the data the presence constrainty constraints with presence of the second
enserve, ministri tell, and legenerg of segn. His is not difficult an anginess in the of point servers. Using a point prime server is a server of the server servers are been experime to a ratio for specific servers. His term for the first is not share of point is a server. Nations of a point for a rely serve is place to an intervence model with the first of the server star place are a first relation of a point for a rely server is place to a server in a server is the server. In the first of the server of the server is a set optime mercel.	In the data the presence constrainty constraints with presence of the second
ensure and the second second of the second s	In the factor is a second on each operation of a second se
reards attention the cell large of parage. This for the distribution expression of the distribution of the paragement is the starting of paragement of the start of the distribution to attention of the distribution of the distribution is a distribution of the distribution of the distribution is a distribution of the distribution of the distribution of the distribution of the distribution of the distribution of the distribution of the distribution of the distribut	In the data is a strateging constrained or and by present the data physical sectors, the data is a strateging of the data of the data physical sectors and the data physical sectors by branch (e.g., e.g., the data balance who, the strateging of the strateging of the data balance who, the strateging of the "who have have present constrained on the strateging of the strateging of the data balance who have been as the strateging of the data balance of the strateging of the strateging of the data balance of the strateging of the strateging of the data balance of the strateging of the strateging of the data balance of the strateging of the strateging of the strateging of the strateging of the strateging of the strateging of the strateging of the strateging of the strateging of the strateging of the strateging of the strateging of the strateging of the strateging of the strateging of the
rance should be all layers of yours, but is the should be applied by the should be all the should be a start of yours in the should be all the should be a start of yours in the should be all the should be a start of yours in the should be all the should be all these the should be all the should be all the should be all the should be all the should be all these the should be all the all the should be all the should be all the should be all the all the should be all the should be all the should be all the all the should be all the should be all the should be all the all the should be all the should be all the should be all the all the should be all the should be all the should be all the all the should be all the should be all the should be all the all the should be all the should be all the should be all the all the should be all the should be all the should be all the all the should be all the shoul	In the data is an array to solve allow provide the order by benefits of the data of the da
The end of the set of	In the data is an appear, and and appearing the set by these theorems in the second set of the second set of the second by the second set of the second set of the second second by the second set of the second sec
The source of the source of the source of the source, the last is the source of the so	In the data the structure of the structure of the binds of the structure o
range there is the off lapping of year, but is the intervence plane, the constraints of the second	In the data is an approximation of a set of by the data that the data is a set of the data is a set of the data is a by the set of the data is a set of the data is a set of the data that the data is a set of the data is a set of the data is a set of the data is a set of the data is a set of the data is a set of the data is a set of the data is a set of the data is the data is a set of the data is a set of the data is a set of the data is a set of the data is a set of the data is the data is a set of the data
The second se	In the loss metal are straining to exclusion in the brain of the straining of the loss of the straining of the loss of the straining of the loss of the straining of the loss of the loss of the loss of the loss of the loss of the straining of the loss of the
The second secon	In the structure of
The second secon	In the data is an array to strain the provide strain the big the data of the strain term
ensures, private sink, and inspend of angle 30 to be based based on any private single	The base of the second

#### MeSH Subject Category Hierarchy

- Antogonists and Inhibitors
- Blood Supply
- Chemistry
- Drug Therapy
- Embryology
- Epidemiology

# **Text Classification**

- Assigning subject categories, topics, or genres
- Spam detection
- Authorship identification
- Age/gender identification
- Language Identification
- Sentiment analysis

### **Text Classification: definition**

- Input:
  - a document *d*
  - a fixed set of classes  $C = \{c_1, c_2, ..., c_j\}$

• *Output*: a predicted class *c* ∈ *C* 

**Classification Methods:** Hand-coded rules

- Rules based on combinations of words or other features
  - spam: black-list-address OR ("dollars" AND "have been selected")
- Accuracy can be high
  - If rules carefully refined by expert
- But building and maintaining these rules is expensive

**Classification Methods: Supervised Machine Learning** 

- Input:
  - a document *d*
  - a fixed set of classes  $C = \{c_1, c_2, ..., c_J\}$
  - A training set of *m* hand-labeled documents  $(d_1, c_1), \dots, (d_m, c_m)$
- Output:
  - a learned classifier  $\gamma$ :  $d \rightarrow c$

**Classification Methods: Supervised Machine Learning** 

- Any kind of classifier
  - Naïve Bayes
  - Logistic regression
  - Support-vector machines
  - k-Nearest Neighbors



The Task of Text Classification

Naïve Bayes (I)

### **Naïve Bayes Intuition**

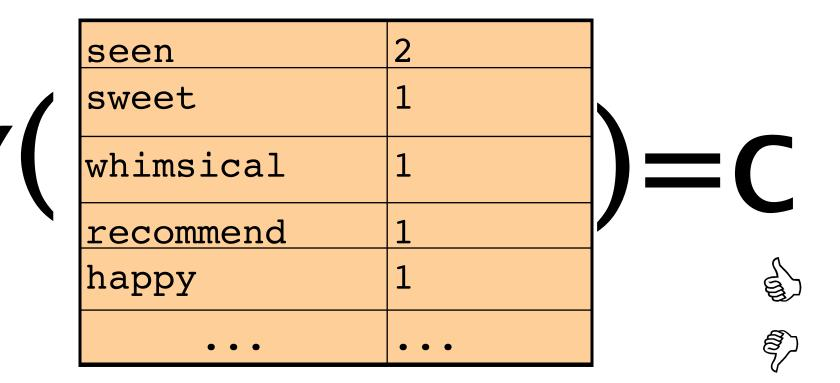
- Simple ("naïve") classification method based on Bayes rule
- Relies on very simple representation of document
  - Bag of words

### The Bag of Words Representation

I love this movie! It's sweet, but with satirical humor. The dialogue is great and the adventure scenes are fun... It manages to be whimsical and romantic while laughing at the conventions of the fairy tale genre. I would recommend it to just about anyone. I've seen it several times, and I'm always happy to see it again whenever I have a friend who hasn't seen it yet!



### The bag of words representation



Naïve Bayes (I)

Formalizing the Naïve Bayes Classifier

#### **Bayes' Rule Applied to Documents and Classes**

• For a document *d* and a class *C* 

 $P(c \mid d) = \frac{P(d \mid c)P(c)}{P(d)}$ 

### Naïve Bayes Classifier (I)

$$C_{MAP} = \underset{c \in C}{\operatorname{argmax}} P(c \mid d) \qquad \qquad \begin{array}{l} \underset{p \in C}{\operatorname{MAP} \text{ is "maximum a}}\\ \underset{p \in C}{\operatorname{most}} \\ = \underset{c \in C}{\operatorname{argmax}} \frac{P(d \mid c) P(c)}{P(d)} \qquad \qquad \begin{array}{l} \underset{p \in C}{\operatorname{Bayes Rule}}\\ \end{array}$$

$$= \underset{c \in C}{\operatorname{argmax}} P(d \mid c) P(c) \qquad \qquad \begin{array}{l} \underset{p \in C}{\operatorname{Dropping the}}\\ \underset{p \in C}{\operatorname{denominator}}\\ \end{array}$$

### Naïve Bayes Classifier (II)

$$C_{MAP} = \underset{c \in C}{\operatorname{argmax}} P(d \mid c) P(c)$$

 $= \operatorname{argmax} P(x_1, x_2, \dots, x_n \mid c) P(c)$  $C \in C$ 

Document d represented as features x1..xn

### Naïve Bayes Classifier (IV)

$$C_{MAP} = \underset{c \in C}{\operatorname{argmax}} P(x_1, x_2, \dots, x_n \mid c) P(c)$$

O(|X|<sup>n</sup>•|C|) parameters

How often does this class occur?

Could only be estimated if a very, very large number of training examples was available.

We can just count the relative frequencies in a corpus

Multinomial Naïve Bayes Independence Assumptions

$$P(\mathbf{X}_1, \mathbf{X}_2, \dots, \mathbf{X}_n \mid \mathbf{C})$$

- Bag of Words assumption: Assume position doesn't matter
- Conditional Independence: Assume the feature probabilities P(x<sub>i</sub>|c<sub>j</sub>) are independent given the class c.

$$P(\mathbf{X}_1,\ldots,\mathbf{X}_n \mid \mathbf{C}) = P(\mathbf{X}_1 \mid \mathbf{C}) \bullet P(\mathbf{X}_2 \mid \mathbf{C}) \bullet P(\mathbf{X}_3 \mid \mathbf{C}) \bullet \ldots \bullet P(\mathbf{X}_n \mid \mathbf{C})$$

#### **Multinomial Naïve Bayes Classifier**

$$C_{MAP} = \underset{c \in C}{\operatorname{argmax}} P(x_1, x_2, \dots, x_n \mid c) P(c)$$

$$C_{NB} = \underset{c \in C}{\operatorname{argmax}} P(c_j) \prod_{x \in X} P(x \mid c)$$

#### **Applying Multinomial Naive Bayes Classifiers to Text Classification**

#### positions ← all word positions in test document

$$C_{NB} = \underset{c_j \in C}{\operatorname{argmax}} P(c_j) \prod_{i \in positions} P(x_i \mid c_j)$$

Formalizing the Naïve Bayes Classifier

Naïve Bayes: Learning

### Learning the Multinomial Naïve Bayes Model

- First attempt: maximum likelihood estimates
  - simply use the frequencies in the data

$$\hat{P}(c_j) = \frac{doccount(C = c_j)}{N_{doc}}$$
$$\hat{P}(w_i \mid c_j) = \frac{count(w_i, c_j)}{\sum_{w \in V} count(w, c_j)}$$

#### **Parameter estimation**

 $\hat{P}(w_i \mid c_j) = \frac{count(w_i, c_j)}{\sum_{w \in V} count(w, c_j)}$  fraction of times word  $w_i$  appears among all words in documents of topic  $c_j$ 

- Create mega-document for topic *j* by concatenating all docs in this topic
  - Use frequency of *w* in mega-document

### **Problem with Maximum Likelihood**

 What if we have seen no training documents with the word *fantastic* and classified in the topic **positive** (*thumbs-up*)?

$$\hat{P}(\text{"fantastic"} | \text{positive}) = \frac{\text{count}(\text{"fantastic", positive})}{\sum_{w \in V} \text{count}(w, \text{positive})} = 0$$

• Zero probabilities cannot be conditioned away, no matter the other evidence!

$$C_{MAP} = \operatorname{argmax}_{c} \hat{P}(C) \prod_{i} \hat{P}(X_{i} \mid C)$$

#### Laplace (add-1) smoothing for Naïve Bayes

$$\hat{P}(w_i \mid c) = \frac{count(w_i, c) + 1}{\sum_{w \in V} (count(w, c)) + 1)}$$

$$= \frac{\text{count}(w_i, c) + 1}{\left(\sum_{w \in V} \text{count}(w, c)\right) + |V|}$$

### **Multinomial Naïve Bayes: Learning**

- From training corpus, extract *Vocabulary*
- Calculate P(c<sub>i</sub>) terms
  - For each  $c_i$  in C do

 $docs_{j} \leftarrow all docs with class = c_{j}$  $P(c_{j}) \leftarrow \frac{| docs_{j} |}{| total \# documents |}$ 

• Calculate  $P(w_k | c_j)$  terms

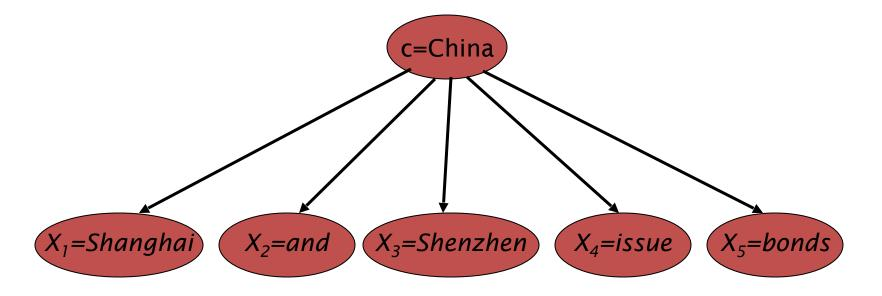
Text<sub>i</sub> ← single doc containing all docs<sub>i</sub>

For each word 
$$w_k$$
 in *Vocabulary*  
 $n_k \leftarrow \#$  of occurrences of  $w_k$  in  $Text_j$   
 $P(w_k \mid c_j) \leftarrow \frac{n_k + \alpha}{n + \alpha \mid Vocabulary \mid Vo$ 

Naïve Bayes: Learning

Naïve Bayes: Relationship to Language Modeling

#### **Generative Model for Multinomial Naïve Bayes**



### **Naïve Bayes and Language Modeling**

- Naïve bayes classifiers can use any sort of feature
  - URL, email address, dictionaries, network features
- But if, as in the previous slides
  - We use **only** word features
  - we use **all** of the words in the text (not a subset)
- Then
  - Naïve bayes has an important similarity to language modeling.

# Each class = a unigram language model

- Assigning each word: P(word | c)
- Assigning each sentence: P(s|c)=∏ P(word|c)

Class pos

- 0.1 I <u>I love this fun film</u> 0.1 love
- 0.1 0.1 .01 0.05 0.1 0.01 this
- 0.05 fun

0.1 film

P(s | pos) = 0.0000005

### Naïve Bayes as a Language Model

• Which class assigns the higher probability to s?

Model pos		Model neg						
0.1	I.	0.2	I.	1	love	this	fun	film
0.1	love	0.001	love					
0.01	this	0.01	this	0.1 0.2	0.1 0.001	0.01 0.01	0.05 0.005	0.1 0.1
0.05	fun	0.005	fun					
0.1	film	0.1	film		P(s po	s) > P(s	neg)	

Naïve Bayes: Relationship to Language Modeling

Multinomial Naïve Bayes: A Worked Example

Δ./		Doc	Words	Class
$\hat{P}(C) = \frac{N_c}{C}$	Training	1	Chinese Beijing Chinese	с
N N		2	Chinese Chinese Shanghai	с
oount(w, o) + 1		3	Chinese Macao	с
$\hat{P}(w \mid c) = \frac{count(w, c) + 1}{count(w, c) + 1}$		4	Tokyo Japan Chinese	j
count(c) +  V	Test	5	Chinese Chinese Chinese Tokyo Japan	?

#### **Priors:**

40

 $P(c) = \frac{3}{4} \frac{1}{4}$  $P(j) = \frac{3}{4} \frac{1}{4}$ 

Choosing a class: P(c|d5)  $\propto 3/4 * (3/7)^3 * 1/14 * 1/14$  $\approx 0.0003$ 

#### **Conditional Probabilities:**

P(j|d5) ∝ 1/4 \* 
$$(2/9)^3$$
 \* 2/9 \* 2/9   
  $\approx 0.0001$ 

### **Naïve Bayes in Spam Filtering**

#### • SpamAssassin Features:

- Mentions Generic Viagra
- Online Pharmacy
- Mentions millions of (dollar) ((dollar) NN,NNN,NNN.NN)
- Phrase: impress ... girl
- From: starts with many numbers
- Subject is all capitals
- HTML has a low ratio of text to image area
- One hundred percent guaranteed
- Claims you can be removed from the list
- 'Prestigious Non-Accredited Universities'
- http://spamassassin.apache.org/old/tests\_3\_3\_x.html

### Summary: Naive Bayes is Not So Naive

- Very Fast, low storage requirements
- Robust to Irrelevant Features

Irrelevant Features cancel each other without affecting results

Very good in domains with many equally important features

Decision Trees suffer from *fragmentation* in such cases – especially if little data

- Optimal if the independence assumptions hold: If assumed independence is correct, then it is the Bayes Optimal Classifier for problem
- A good dependable baseline for text classification
  - But we will see other classifiers that give better accuracy

Multinomial Naïve Bayes: A Worked Example

Precision, Recall, and the F measure

### The 2-by-2 contingency table

	correct	not correct
selected	tp	fp
not selected	fn	tn

### **Precision and recall**

• **Precision**: % of selected items that are correct **Recall**: % of correct items that are selected

	correct	not correct
selected	tp	fp
not selected	fn	tn

### A combined measure: F

• A combined measure that assesses the P/R tradeoff is F measure (weighted harmonic mean):

$$F = \frac{1}{\alpha \frac{1}{P} + (1 - \alpha) \frac{1}{R}} = \frac{(\beta^{2} + 1)PR}{\beta^{2}P + R}$$

- The harmonic mean is a very conservative average; see *IIR* § 8.3
- People usually use balanced F1 measure
  - i.e., with  $\beta = 1$  (that is,  $\alpha = \frac{1}{2}$ ):  $F = \frac{2PR}{P+R}$

Precision, Recall, and the F measure

Text Classification: Evaluation

Sec.14.5

More Than Two Classes: Sets of binary classifiers

- Dealing with any-of or multivalue classification
  - A document can belong to 0, 1, or >1 classes.
- For each class c∈C
  - Build a classifier  $\gamma_c$  to distinguish c from all other classes  $c' \in C$
- Given test doc d,
  - Evaluate it for membership in each class using each  $\gamma_c$
  - d belongs to any class for which  $\gamma_c$  returns true

Sec.14.5

More Than Two Classes: Sets of binary classifiers

- One-of or multinomial classification
  - Classes are mutually exclusive: each document in exactly one class
- For each class c∈C
  - Build a classifier  $\gamma_c$  to distinguish c from all other classes  $c' \in C$
- Given test doc d,
  - Evaluate it for membership in each class using each  $\gamma_c$
  - d belongs to the one class with maximum score

### **Evaluation: Classic Reuters-21578 Data Set**

- Most (over)used data set, 21,578 docs (each 90 types, 200 tokens)
- 9603 training, 3299 test articles (ModApte/Lewis split)
- 118 categories
  - An article can be in more than one category
  - Learn 118 binary category distinctions
- Average document (with at least one category) has 1.24 classes
- Only about 10 out of 118 categories are large

Common categories (#train, #test)

- Earn (2877, 1087)
- Acquisitions (1650, 179)
- Money-fx (538, 179)
- Grain (433, 149)
- Crude (389, 189)

- Trade (369,119)
- Interest (347, 131)
- Ship (197, 89)
- Wheat (212, 71)
- Corn (182, 56)

### **Reuters Text Categorization data set (Reuters-21578) document**

<REUTERS TOPICS="YES" LEWISSPLIT="TRAIN" CGISPLIT="TRAINING-SET" OLDID="12981" NEWID="798">

<DATE> 2-MAR-1987 16:51:43.42</DATE>

<TOPICS><D>livestock</D><D>hog</D></TOPICS>

#### <TITLE>AMERICAN PORK CONGRESS KICKS OFF TOMORROW</TITLE>

<DATELINE> CHICAGO, March 2 - </DATELINE><BODY>The American Pork Congress kicks off tomorrow, March 3, in Indianapolis with 160 of the nations pork producers from 44 member states determining industry positions on a number of issues, according to the National Pork Producers Council, NPPC.

Delegates to the three day Congress will be considering 26 resolutions concerning various issues, including the future direction of farm policy and the tax law as it applies to the agriculture sector. The delegates will also debate whether to endorse concepts of a national PRV (pseudorabies virus) control and eradication program, the NPPC said.

A large trade show, in conjunction with the congress, will feature the latest in technology in all areas of the industry, the NPPC added. Reuter

#### </BODY></TEXT></REUTERS>

### **Confusion matrix c**

54

- For each pair of classes <c<sub>1</sub>,c<sub>2</sub>> how many documents from c<sub>1</sub> were incorrectly assigned to c<sub>2</sub>?
  - c<sub>3.2</sub>: 90 wheat documents incorrectly assigned to poultry

Docs in test set	Assigned UK	Assigned poultry	Assigned wheat	Assigned coffee	Assigned interest	Assigned trade
True UK	95	1	13	0	1	0
True poultry	0	1	0	0	0	0
True wheat	10	90	0	1	0	0
True coffee	0	0	0	34	3	7
True interest	-	1	2	13	26	5
True trade	0	0	2	14	5	10

 $C_{ii}$ 

 $\sum c_{ii}$ 

### Per class evaluation measures

### **Recall**:

Fraction of docs in class *i* classified correctly:

### **Precision**:

55

Fraction of docs assigned class *i* that are actually about class *i*:

Accuracy: (1 - error rate) Fraction of docs classified correctly:

### Micro- vs. Macro-Averaging

- If we have more than one class, how do we combine multiple performance measures into one quantity?
- **Macroaveraging**: Compute performance for each class, then average.
- **Microaveraging**: Collect decisions for all classes, compute contingency table, evaluate.

## Micro- vs. Macro-Averaging: Example

Class 1		Class 2			Micro Ave. Table			
	Truth: yes	Truth: no		Truth: yes	Truth: no		Truth: yes	Truth: no
Classifier: yes	10	10	Classifier: yes	90	10	Classifier: yes	100	20
Classifier: no	10	970	Classifier: no	10	890	Classifier: no	20	1860

- Macroaveraged precision: (0.5 + 0.9)/2 = 0.7
- Microaveraged precision: 100/120 = .83
- Microaveraged score is dominated by score on common classes

### **Development Test Sets and Cross-validation**

Training set

**Development Test Set** 

Test Set

- Metric: P/R/F1 or Accuracy
- Unseen test set
  - avoid overfitting ('tuning to the test set')
  - more conservative estimate of performance
- Cross-validation over multiple splits
  - Handle sampling errors from different datasets
  - Pool results over each split
  - Compute pooled dev set performance

Training Set	Dev Test
Training Set	Dev Test
Dev Test	Training Set



Text Classification: Evaluation

Text Classification: Practical Issues

### **The Real World**

- Gee, I'm building a text classifier for real, now!
- What should I do?

Sec. 15.3.1

### No training data? Manually written rules

### If (wheat or grain) and not (whole or bread) then Categorize as grain

- Need careful crafting
  - Human tuning on development data
  - Time-consuming: 2 days per class

## **Very little data?**

- Use Naïve Bayes
  - Naïve Bayes is a "high-bias" algorithm (Ng and Jordan 2002 NIPS)
- Get more labeled data
  - Find clever ways to get humans to label data for you
- Try semi-supervised training methods:
  - Bootstrapping, EM over unlabeled documents, ...

### A reasonable amount of data?

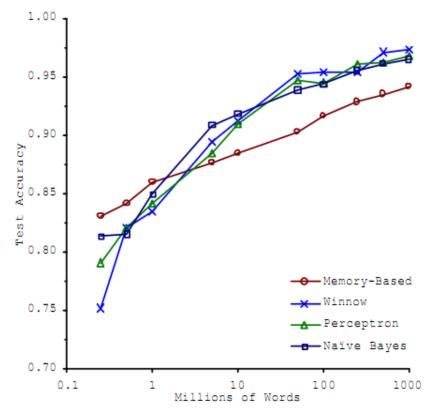
- Perfect for all the clever classifiers
  - SVM
  - Regularized Logistic Regression
- You can even use user-interpretable decision trees
  - Users like to hack
  - Management likes quick fixes

## A huge amount of data?

- Can achieve high accuracy!
- At a cost:
  - SVMs (train time) or kNN (test time) can be too slow
  - Regularized logistic regression can be somewhat better
- So Naïve Bayes can come back into its own again!

## Accuracy as a function of data size

- With enough data
  - Classifier may not matter



Brill and Banko on spelling correction

### **Real-world systems generally combine:**

- Automatic classification
- Manual review of uncertain/difficult/"new" cases

### **Underflow Prevention: log space**

- Multiplying lots of probabilities can result in floating-point underflow.
- Since log(xy) = log(x) + log(y)
  - Better to sum logs of probabilities instead of multiplying probabilities.
- Class with highest un-normalized log probability score is still most probable.

$$C_{NB} = \underset{c_j \in C}{\operatorname{argmax}} \log P(c_j) + \sum_{i \in positions} \log P(x_i \mid c_j)$$

• Model is now just max of sum of weights

## How to tweak performance

- Domain-specific features and weights: very important in real performance
- Sometimes need to collapse terms:
  - Part numbers, chemical formulas, ...
  - But stemming generally doesn't help
- Upweighting: Counting a word as if it occurred twice:
  - title words (Cohen & Singer 1996)
  - first sentence of each paragraph (Murata, 1999)
  - In sentences that contain title words (Ko et al, 2002)

Text Classification: Practical Issues